

## **CONVEYOR AND PROCESS BELTS**

## **TECHNICAL DATA SHEET**

# 2M12 U0-V3 N

COMPOSITION						
Conveying surface	Material	PVC 70 Sh.A (±5)				
	Thickness	0.30 mm <i>0.012 in.</i>				
	Surface pattern	Smooth				
	Colour	Black				
	Coefficient of friction	LF				
<b>Textile</b> carcass	Material	Polyester (PET)				
	Plies no.	2				
	Weft type	Rigid				
<b>Driving</b> surface	Material	Fabric with polyurethane (TPU) impregnation				
	Thickness	mm in.				
	Surface pattern	LdB fabric				
	Colour	Grey				

TECHNICAL SPECIFICATIONS						
Total thickness	1.90 mm	0.07	in.			
Weight	$2.10 \text{ kg/m}^2$	0.43	lbs./sq.ft			
Elongation at 1%	12 N/mm	69.0	lbs./in.			
Max. admissible pull	24 N/mm	137.0	lbs./in.			
Temperature resistance (1)	min.	-10 °C	14	°F		
resistance (1)	max.	60 °C	140	°F		
<sup>(1)</sup> Use of the belt with limit values may reduce its life.						

Minimum radius / diameter (2)

Knife edge minimum radius

no

■ Bending roller min. diameter 40 mm 1.57 in. Counter-bending roller min. diameter 50 mm 1.97 in.

 $^{(2)}$  The above mentioned values depend on the type of CHIORINO joint recommended.

Coefficient of friction on driving surface

Raw steel sheet
Laminated plastic/wood
Steel roller
Rubberized roller
0.20 [-]
Rubberized roller
0.30 [-]

Max. production width 3500 mm 138 in.

# SUITABLE FOR

Corrugated carton: corrugator

Airports

Materials handling Supermarkets check-outs Plastic materials moulding

Telescopic belts

Wood: MDF particle board panels

Packaging



FEATURES		
Humidity influence		
Suitable to metal detector		
Permanent antistatic dynamically (UNI EN ISO 21179)		
Static conductivity (UNI EN ISO 284)		
Conveying on skid bed	yes	
Conveying on rollers	yes	
Conveying on skid bed on top and return		
Troughed conveying		
Swan neck conveying		
Inclined conveying	no	
Accumulators belts	yes	
Curved conveyor	no	
Chemical resistances link		

Last Update: 07-03-2023

## COMPLIANCES

REACH EC 1907/2006 Regulation and Amendments Flame Retardant UL94HB Horizontal Burning

NOTES

PRODUCT CODE NA46

# DISCLAIMER

The information contained in this document describes the features of the CHIORINO product as tested in a laboratory environment at a temperature of +23 degrees °C at 50% relative humidity. It does not necessarily reflect the conditions of industrial use and it does not guarantee the product to be suitable for certain applications. The client remains liable for the proper selection and correct use of the CHIORINO product. CHIORINO cannot be held responsible should damages arise from the use of its products. Necessary alterations to this data can be made without prior notice.



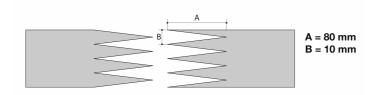
#### **CONVEYOR AND PROCESS BELTS**

#### JOINING TECHNICAL DATA SHEET

# 2M12 U0-V3 N

#### Recommended joining procedure

#### SINGLE Z - 80 x 10 mm



#### Other joining methods can be used:

DIAGONAL SINGLE Z DOUBLE Z SKIVED JOINT '1'


Check our general catalogue to get further info on CHIORINO joining methods.

#### Pressing

# Heating press P\PL\PLS

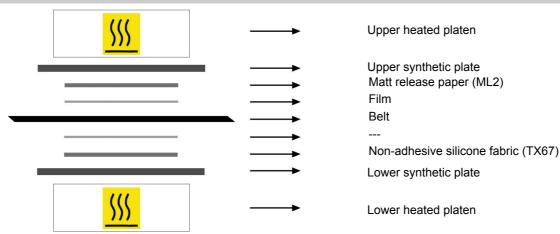
Press settings					
Upper platen temperature	175 °C				
Lower platen temperature	175 °C				
Temperature gauge setting	175 °C				
Curing time in press	3 min.				
Pressure	2 bar				
Film	TC28 - Black PVC film				
Cement					

Use the KM330 thermometer to check the effective temperature inside the belt. Place the thermometer gauge as shown by the drawing at side.



- 2. Allow the cooling cycle to be completed before removing the belt from the press.
- A reliable strength of the joint is ensured, providing that temperatures reached by the press are those indicated in the table at side.
   A periodical inspection of the thermostats is recommended, to make sure they function correctly.

# Layout of components



## Notes

PRODUCT CODE NA46 Last Update: 30-01-2014

#### DISCLAIMER

The information contained in this document describes the features of the CHIORINO product as tested in a laboratory environment at a temperature of +23 degrees °C at 50% relative humidity. It does not necessarily reflect the conditions of industrial use and it does not guarantee the product to be suitable for certain applications. The client remains liable for the proper selection and correct use of the CHIORINO product. CHIORINO cannot be held responsible should damages arise from the use of its products. Necessary alterations to this data can be made without prior notice.