

## **CONVEYOR AND PROCESS BELTS**

## **TECHNICAL DATA SHEET**

# 1EL4 U0-V3 FR

COMPOSITION					
Conveying surface	Material	Polyvinyl chloride (PVC)			
	Thickness	0.30 mm <i>0.012 in.</i>			
	Surface pattern	Matt			
	Colour	Anthracite			
	Coefficient of friction	MF			
<b>Textile</b> carcass	Material	Polyester (PET)			
	Plies no.	1			
	Weft type	Combined			
	Material	Fabric with polyurethane (TPU) impregnation			
<b>Driving</b> <b>surface</b>	Thickness	mm <i>in</i> .			
	Surface pattern	Fabric			
	Colour	Natural			

TECHNICAL SPECIFICATIONS					
Total thickness	1.40	mm	0.06	in.	
Weight	1.40	kg/m²	0.29	lbs./sq.ft	
Elongation at 1%	0.5	N/mm	3.0	lbs./in.	
Max. admissible pull	4	N/mm	23.0	lbs./in.	
Temperature resistance (1)	min.	-10	°C	14	°F
resistance (1)	max.	60	°C	140	°F
<sup>(1)</sup> Use of the belt with limit values may reduce its life.					

Minimum radius / diameter (4)		
Knife edge minimum radius	no	
■ Bending roller min. diameter	20 mm	0.79 in.
■ Counter-bending roller min. diameter	20 mm	0.79 in.
(2) The above mentioned values depend on the type of CHIORINO joint recommended.		

The above mentioned values depend	d on the type of CHIORI	NO joint recommende
Coefficient of friction on drivin	g surface	
Raw steel sheet	0.20 [-]	
Laminated plastic/wood	0.25 [-]	
Steel roller	0.20 [-]	
Rubberized roller	0.30 [-]	
Max. production width	1800 mm	71 in.

## SUITABLE FOR

Materials handling



FEATURES		
Humidity influence	no	
Suitable to metal detector		
Permanent antistatic dynamically (UNI EN ISO 21179)	yes	
Static conductivity (UNI EN ISO 284)	no	
Conveying on skid bed	yes	
Conveying on rollers	yes	
Conveying on skid bed on top and return	no	
Troughed conveying	no	
Swan neck conveying	no	
Inclined conveying	no	
Accumulators belts	no	
Curved conveyor	no	
Chemical resistances link	9	

### COMPLIANCES

REACH EC 1907/2006 Regulation and Amendments Flame Retardant UNI EN ISO 340 Flame Retardant UL94HB Horizontal Burning

### NOTES

 $\textbf{1EL}\colon$  the value indicated in "1% Elongation" refers to the relaxed K value.

Last Update: 06-06-2025

PRODUCT CODE NA2624

### DISCLAIMER

The information contained in this document describes the features of the CHIORINO product as tested in a laboratory environment at a temperature of +23 degrees °C at 50% relative humidity. It does not necessarily reflect the conditions of industrial use and it does not guarantee the product to be suitable for certain applications. The client remains liable for the proper selection and correct use of the CHIORINO product. CHIORINO cannot be held responsible should damages arise from the use of its products. Necessary alterations to this data can be made without prior notice.



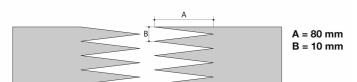
### **CONVEYOR AND PROCESS BELTS**

#### JOINING TECHNICAL DATA SHEET

# 1EL4 U0-V3 FR

### Recommended joining procedure

### SINGLE Z - 80 x 10 mm



Other joining methods can be used:


Check our general catalogue to get further info on CHIORINO joining methods.

### Pressing

# Heating press P\PL\PLS

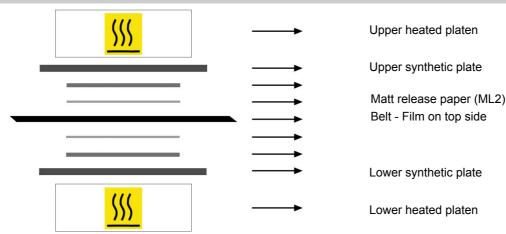
Press settings		
Upper platen temperature	180 °C	
Lower platen temperature	180 °C	
Temperature gauge setting	180 °C	
Curing time in press	4 min.	
Pressure	2 bar	
Film	TC673 - Film PVC FR	
Cement		

Use the KM330 thermometer to check the effective temperature inside the belt. Place the thermometer gauge as shown by the drawing at side.



- 2. Allow the cooling cycle to be completed before removing the belt from the press.
- A reliable strength of the joint is ensured, providing that temperatures reached by the press are those indicated in the table at side.
  A periodical inspection of the thermostats is recommended, to make sure they function correctly.

## Layout of components



### Notes

PRODUCT CODE NA2624

Last Update: 06-03-2025

#### DISCLAIMER

The information contained in this document describes the features of the CHIORINO product as tested in a laboratory environment at a temperature of +23 degrees °C at 50% relative humidity. It does not necessarily reflect the conditions of industrial use and it does not guarantee the product to be suitable for certain applications. The client remains liable for the proper selection and correct use of the CHIORINO product. CHIORINO cannot be held responsible should damages arise from the use of its products. Necessary alterations to this data can be made without prior notice.