

CONVEYOR AND PROCESS BELTS

TECHNICAL DATA SHEET

1T6 U0-U2 FXD

| | COMPOSITION | ON | | | | | | |
|------------------------|-------------------------|---|--|--|--|--|--|--|
| Conveying surface | Material | Polyurethane (TPU) | | | | | | |
| | Thickness | 0.20 mm <i>0.008 in.</i> | | | | | | |
| | Surface pattern | Smooth | | | | | | |
| | Colour | Silver | | | | | | |
| | Coefficient of friction | MF | | | | | | |
| Textile carcass | Material | Polyester (PET) | | | | | | |
| | Plies no. | 1 | | | | | | |
| | Weft type | Flexible | | | | | | |
| Driving surface | Material | Fabric with polyurethane (TPU) impregnation | | | | | | |
| | Thickness | mm in. | | | | | | |
| | Surface pattern | Fabric | | | | | | |
| | Colour | Green | | | | | | |

| TECHNICAL SPECIFICATIONS | | | | | | | |
|---|------|-------|----|------|------------|----|--|
| Total thickness | 0.80 | mm | | 0.03 | in. | | |
| Weight | 0.80 | kg/m² | | 0.16 | lbs./sq.ft | | |
| Elongation at 1% | 6 | N/mm | | 34.0 | lbs./in. | | |
| Max. admissible pull | 6 | N/mm | | 34.0 | lbs./in. | | |
| Temperature resistance (1) | min. | -20 | °C | | -4 | °F | |
| resistance (1) | max. | 100 | °C | | 212 | °F | |
| ⁽¹⁾ Use of the belt with limit values may reduce its life. | | | | | | | |
| Minimum radius / diameter (2) | | | | | | | |
| Knife edge minimur | | | 4 | mm | 0,16 in. | | |
| Bending roller min. | | | 8 | mm | 0.31 in. | | |

| $^{\left(2\right)}$ The above mentioned values depend on the type of CHIORINO joint recommended. | | | | | | |
|--|----------|--------|--|--|--|--|
| Coefficient of friction on driving surface | | | | | | |
| Raw steel sheet | 0.20 [-] | | | | | |
| Laminated plastic/wood | 0.25 [-] | | | | | |
| ■ Steel roller | 0.20 [-] | | | | | |
| Rubberized roller | 0.30 [-] | | | | | |
| Max. production width | 2000 mm | 79 in. | | | | |

16 mm

0.63 in.

SUITABLE FOR

Food: chocolate bars Food: confectionery Food: slicing machines

■ Counter-bending roller min. diameter

Packaging





| FEATURES | | |
|---|-----|--|
| Humidity influence | no | |
| Suitable to metal detector | | |
| Permanent antistatic dynamically (UNI EN ISO 21179) | | |
| Static conductivity (UNI EN ISO 284) | | |
| Conveying on skid bed | yes | |
| Conveying on rollers | | |
| Conveying on skid bed on top and return | | |
| Troughed conveying | | |
| Swan neck conveying | no | |
| Inclined conveying | | |
| Accumulators belts | | |
| Curved conveyor | yes | |
| Chemical resistances <u>link</u> | | |

COMPLIANCES

REACH EC 1907/2006 Regulation and Amendments EC 1935/2004 Regulation and Amendments EC 2023/2006 Regulation and Amendments EU 10/2011, 2023/1442 Regulation and Amendments FDA (Food and Drug Administration) VEGAN





Last Update: 05-10-2020

NOTES

PRODUCT CODE NA1606

DISCLAIMER

The information contained in this document describes the features of the CHIORINO product as tested in a laboratory environment at a temperature of +23 degrees °C at 50% relative humidity. It does not necessarily reflect the conditions of industrial use and it does not guarantee the product to be suitable for certain applications. The client remains liable for the proper selection and correct use of the CHIORINO product. CHIORINO cannot be held responsible should damages arise from the use of its products. Necessary alterations to this data can be made without prior notice.



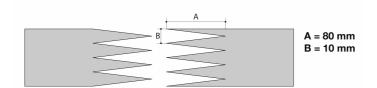
CONVEYOR AND PROCESS BELTS

JOINING TECHNICAL DATA SHEET

1T6 U0-U2 FXD

Recommended joining procedure

SINGLE Z - 80 x 10 mm



Other joining methods can be used:

DIAGONAL SINGLE Z


Check our general catalogue to get further info on CHIORINO joining methods.

Pressing

Heating press P\PL\PLS

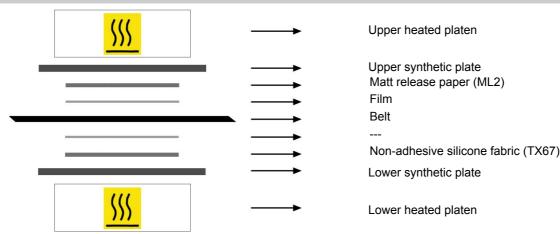
| Press settings | | | | |
|---------------------------|---------------------------|--|--|--|
| Upper platen temperature | 155 °C | | | |
| Lower platen temperature | 155 °C | | | |
| Temperature gauge setting | 155 °C | | | |
| Curing time in press | 3 min. | | | |
| Pressure | 2,5 bar | | | |
| Film | TC697 - Film PU etere FXD | | | |
| Cement | | | | |

Use the KM330 thermometer to check the effective temperature inside the belt. Place the thermometer gauge as shown by the drawing at side.



- 2. Allow the cooling cycle to be completed before removing the belt from the press.
- A reliable strength of the joint is ensured, providing that temperatures reached by the press are those indicated in the table at side.
 A periodical inspection of the thermostats is recommended, to make sure they function correctly.

Layout of components



Notes

PRODUCT CODE NA1606 Last Update: 01-02-2021

DISCLAIMER

The information contained in this document describes the features of the CHIORINO product as tested in a laboratory environment at a temperature of +23 degrees °C at 50% relative humidity. It does not necessarily reflect the conditions of industrial use and it does not guarantee the product to be suitable for certain applications. The client remains liable for the proper selection and correct use of the CHIORINO product. CHIORINO cannot be held responsible should damages arise from the use of its products. Necessary alterations to this data can be made without prior notice.